Specification Sheet

FIT 120E-D-EC Fresh Air Appliance (FAA/ERV)

Product #: 463404



Powered by EC motors, the ENERGY STAR® rated FIT® 120E-D-EC fresh air appliance proves that energy efficiency and performance truly can co-exist.

The FIT 120E-D-EC, designed for multi-family applications, brings a continuous supply of fresh air into the premises while exhausting an equal amount of contaminated air out. As such, the energy recovery core transfers both heat and moisture from the outgoing exhaust air to the incoming fresh air, reducing the energy required to condition it.

Features

- · Warm supply and return air on the right-hand side
- · Compact design
- Electronically commutated (EC) motors
- No drain required
- · Mechanical shutoff damper
- · Easy to install on ceiling or wall with mounting bracket included
- Energy recovery core
- Electrostatic filters (washable)
- · Removable screw terminal for easy connection with external access
- Multiple speed operation
- Lightweight

Recommended Controls

 ECO-Feel[®] AUTO IAQ - Automatic IAQ Control

Also Compatible With

• ECO-Touch® AUTO IAQ — Programmable Touch Screen Wall Control

• EDF8 - Electronic multi-function dehumidistat

• EDF3 - Multi-function control

- Wireless 20/40/60 minute over-ride

• RTS5 - 20/40/60 minute over-ride - 20 minute over-ride RTS2 MDEH1 Dehumidistat

Specifications


• RTS-W

 Duct size - 5 in. (125 mm) round

-120/1 Voltage/Phase Rated power - 74W -2.3 AMaximum amperage

- 129 cfm (61 L/s) @ 0.4 in. wg (100Pa) Average airflow

 Weight - 35lbs (16kg) including core



Fans

Two (2) electronically commutated motors. EC motors use intelligent technology to reduce energy usage that results in lower operating costs, less maintenance over the lifetime of the unit, and increased longevity of the motor.

Recovery

Energy Recovery Core

Energy recovery core made from water vapor transport durable polymer membrane that is highly permeable to humidity. The ERV core is freeze tolerant, water washable, and is resistant to mold and bacteria. Core dimensions are 12 in. x 12 in. (305 x 305mm) with a 8.15 in. (207mm) depth.

Frost Prevention

A preset frost prevention sequence is activated at an outdoor air temperature of 14°F (-10°C) and lower. During the sequence, the supply blower shuts down, the mechanical shutoff damper closes & the exhaust blower switches into high speed to maximize the effectiveness of the frost prevention strategy. The unit then returns to normal operation, and continues the cycle.

Serviceability

Core, filters, fans and electronic panel can be accessed easily. Core conveniently slides out with only 8.5 in. (216mm) clearance.

Duct Connections

5 in. (125mm) round metal duct connections with rubberized seal.

Case

22 gauge galvanized steel cabinet with a pre-painted steel corrosion resistant door.

Insulation

Insulated with 3/4 in. (20 mm) high density expanded polystyrene.

Two (2), UL900 certified, washable electrostatic panel type air filters 11.3 in. (287mm) x 8.15 in. (207mm) x 0.125 in. (3mm).

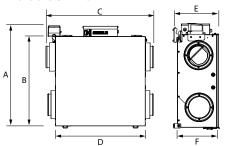
Unit is typically hung by using ceiling bracket supplied with unit. Optional chain kit available.

Limited Warranty

7 years on the motor, 5 years on the electrical components and the core.



Dimensions & Airflow









from inside



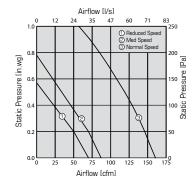
stale air to outside

	A		В		C		D		E		F	
Model	in	mm	in	mm	in	mm	in	mm	in	mm	in	mm
FIT 120E-D-EC	23 5/32	588	20 3/	527	25 1/16	636	20 27/32	 529	10	254	9 1/1	235

Clearance of 8.5 in. (216mm) in front of the appliance is recommended for removal of core. All appliances feature three foot plug-in power cord with 3-prong plug.

Ventilation Performance

in. wg. (Pa)	0.1 (25)	0.2 (50)	0.3 (75)	0.4 (100)	0.5 (125)	0.6 (150)	0.7 (175)	0.8 (200)
	cfm (L/s)							
Net supply airflow	153 (72)	146 (69)	138 (65)	129 (61)	119 (56)	108 (51)	97 (46)	85 (40)
Gross supply airflow	157 (74)	150 (71)	142 (67)	133 (63)	123 (58)	112 (53)	100 (47)	89 (42)
Gross exhaust airflow	157 (74)	148 (70)	140 (66)	129 (61)	119 (56)	108 (51)	95 (45)	83 (39)



Energy performance

	Supply temperature		Net airflow		Consumed power	Sensible recovery efficiency	Adjusted sensible recovery efficiency	Latent recovery/moisture transfer
	°F	°C	cfm	L/s	W	%	%	%
Heating	32	0	51	24	23	77	80	74
	32	0	70	33	28	71	74	70
	32	0	125	59	62	64	67	61
	-13	-25	51	24	24	61	62	53

	Supply temperature		Net Airflow		Power	Total recovery efficiency	Adjusted total recovery efficiency	Latent recovery / moisture transfer
	°F	°C	cfm	L/s	W	%	%	%
Cooling	95	35	51	24	22	70	72	70


Requirements and standards

- · Complies with the UL 1812 requirements regulating the construction and installation of Heat Recovery Ventilators
- Complies with the CSA C22.2 no. 113 Standard applicable to ventilators
- Complies with the CSA F326 requirements regulating the installation of Heat Recovery Ventilators
- Technical data was obtained from published results of test relating to CSA C439 Standards
- HVI certified and ENERGY STAR[®] qualified^{*}
- * This product earned the ENERGY STAR logo by meeting strict efficiency guidelines set by Natural Resources Canada and the US EPA. It meets ENERGY STAR® requirements only when used in Canada.

Contacts

Submitted by:		Date:
Quantity:	Model:	Project #:
Comments:		
Location:		
Architect:		
Engineer:		Contractor:

Distributed by:



United States 10048 Industrial Blvd. • Lenexa, KS 66215 • 1.800.747.1762 • www.fantech.net Canada 50 Kanalflakt Way • Bouctouche, NB E4S 3M5 • 1.800.565.3548 • www.fantech.net