SER 11504

Energy Recovery Ventilator

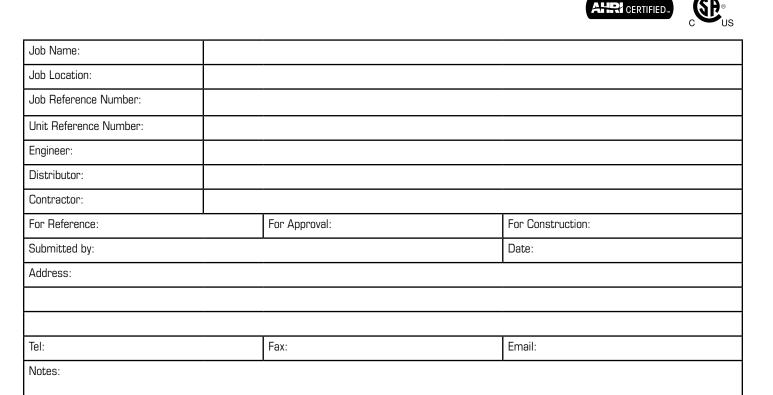


STANDARD FEATURES

- Energy recovery core
- Backward inclined motorized impeller
- Dual service doors & Reversible electrical box
- Push-push configuration
- External electrical box
- Electrostatic filters
- External low voltage contacts
- Full length drain pan
- Outdoor ducts on the same side

OPTIONS & CONTROLS

- MERV6 rated filters
- Compatible with all Fantech HRV/ERV controls





Descriptions

Case: 20 gauge G90 galvanized steel sheet coated with baked powder paint, insulated with 1 in. (25 mm) fiberglass with

FSK facing and 2 in. (50 mm) of foil-faced high density polystyrene foam on the outdoor air side for condensation

control.

Blowers: Four maintenance-free Ebm-Papst™ backward inclined motorized impellers with permanently lubricated sealed ball

bearings and (TOP) thermal overload protected.

Energy recovery core: The energy recovery core is manufactured from a flame-proof/Polyester-based synthetic paper which is designed to

transfer sensible and latent heat. During winter, the core transfers heat and moisture from the outgoing air to the incoming fresh air and during summer the core transfers heat and moisture from the incoming air to the outgoing air

to essentially reduce the cooling load.

Filters: The exhaust and fresh air streams are protected by MERV1 washable filters constructed to meet UL 900. Optional

MERV6 filters are direct replacement to the MERV1. Use of MERV6 filters will add an additional system pressure of

0.29in.wg (72 Pa) at 1150cfm (543 l/s).

Controls: External three (3) position (Low / Standby / Medium) rocker switch that will offer continuous ventilation. Compatible

with all Fantech HRV/FRV controls.

Frost control: A preset frost control sequence is initiated if the outdoor temperature falls below the set point of 23°F (-5°C). During

the initial stage, the supply blower shuts down & the exhaust blower switches into high speed to eliminate frost buildup in the core. The unit then returns to normal operation for the final stage of the frost control sequence at which time

the sequence is repeated if the outdoor air temperatures is still below the set point.

Serviceability: Cores, filters and drain pan can be accessed easily from both sides of the ERV from hinged access panels. Cores

conveniently slide out with only 15" (380 mm) clearance. Blowers can be accessed from both side of the ERV from fastened access panels. Blowers are easily removed by taking off the access panel and sliding the motor plates out of

the ERV. A quick connect allows for fast inspection of blowers.

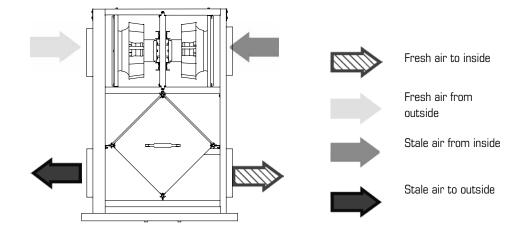
Mounting: Unit may be suspended by using threaded rod, not supplied, or placed on a platform. Unit shall be adaptable for easy

service of electrical components.

Warranty: Fantech ERV's have a warranty that is limited to 3 years on all parts from the date of purchase, including parts

replaced during this time period. If there is no proof of purchase available, the date associated with the serial number

will be used for the beginning of the warranty period.



Specifications

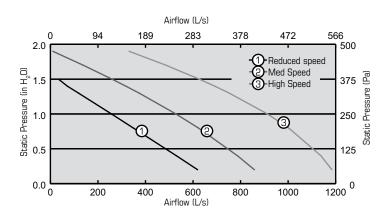
Volts: 120V Phase: Single

Amperage: 10.8 Amps TotalBlowers (x2): 115V, 60Hz, 2.7 Amps

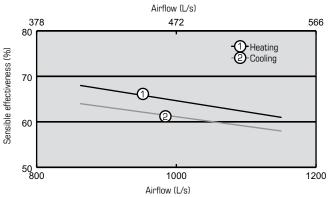
Weight: 208 Lbs (94 Kg)Shipping Weight: 278 Lbs (126 Kg)

• Shipping Dim.: 27 x 56 x 37.5" (674 x 1422 x 946mm)

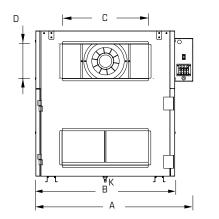
Ventilation Performance

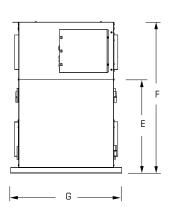


Energy Performance



Dimensions





Model		A		В		C		D		E		F		G		K	
		in	mm	in	mm	in	mm	in	mm	in	mm	in	mm	in	mm	in	mm
SER 115	04	51 ² / ₅	1306	47 1/5	1199	24	610	8	203	22	559	35	889	25 ⁷ / ₉	655	1/2	13

United States 10048 Industrial Blvd. • Lenexa, KS 66061 • 1.800.747.1762 • www.fantech.net Canada 50 Kanalflakt Way • Bouctouche, NB E4S 3M5 • 1.800.565.3548 • www.fantech.net

